Synthesis of (+)-Laurencín

R. Anthony Robinson, J. Stephen Clark, and Andrew B. Holmes*

> University Chemical Laboratory University of Cambridge, Lensfield Road Cambridge CB2 1EW, U.K.

Received June 14, 1993

The wide occurrence of unsaturated medium ring ethers in a variety of Laurencia species and in the organisms which feed on this alga has become a feature of marine natural products chemistry.¹ The prototypical member of this family is undoubtedly (+)-laurencin (1), which was isolated from Laurencia glandulifera by Irie and Masamune² and was synthesized as the racemate in pioneering fashion by Masamune and co-workers some 17 years ago.³ In this communication we report the enantioselective synthesis⁴ of (+)-laurencin (1) in 26 steps from dimethyl (R)-malate (2) using a Claisen rearrangement approach to the key lactone 7. Noteworthy steps are the reagent-controlled diastereoselective enolate oxidation, the carbon homologation sequence involving Tebbe methylenation of 7 and diastereoselective intramolecular hydrosilation, the stereocontrolled introduction of the pentenvnyl side chain, and the remarkably highyielding displacement of the secondary alcohol by bromide.

Of the various approaches to eight-membered medium ring ethers,⁵ only the Overman⁶ route to laurenyne has effectively employed the cyclization of an acyclic precursor to make a natural product; other popular approaches have relied on methods for elaboration of eight-membered lactone precursors.7

Selective reduction⁸ of dimethyl (R)-malate (2) gave the diol 3, which was protected as the acetonide 4 (Scheme I). DIBALH reduction of 4 followed by addition of vinylmagnesium bromide in the presence of cerium(III) chloride⁹ to the distilled aldehyde gave the required allylic alcohol 5 as a 1:1 mixture of diastereoisomers (70%). Acetonide removal and in situ silulation of the primary hydroxyl group afforded a monoprotected triol which served as a precursor for the Claisen rearrangement.¹⁰ Acetal

(3) Masamune, T.; Matsue, H.; Murase, H. Bull. Chem. Soc. Jpn. 1979, 52, 127-134. Masamune, T.; Murase, H.; Matsue, H.; Murai, A. Bull. Chem. Soc. Jpn. 1979, 52, 135-141.

(4) For a recent enantioselective synthesis of 1 from (R)-malic acid, see: Tsushima, K.; Murai, A. Tetrahedron Lett. 1992, 33, 4345-4348

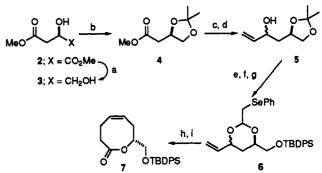
(5) (a) For a review of medium-ring ether synthesis, see: Moody, C. J.; Davies, M. In Studies in Natural Product Chemistry, Atta-ur-Rahman, Ed.; Elsevier: Amsterdam, 1992, Vol. 10, pp 201–239. (b) For other notable contributions, see: Kotsuki, H. Synlett **1992**, 97–106. Paquette, L. A.; Sweeney, T. J. Tetrahedron 1990, 46, 4487-4502 and references cited therein. Ravelo, J. L.; Regueiro, A.; Martin, J. D. Tetrahedron Lett. 1992, 33, 3389-3392.

(6) Overman, L. E.; Thompson, A. S. J. Am. Chem. Soc. 1988, 110, 2248–2256. Blumenkopf, T. A.; Bratz, M.; Castañeda, A.; Look, G. C.; Overman, L. E.; Rodriguez, D.; Thompson, A. S. J. Am. Chem. Soc. 1990, 112, 4386–4399. Blumenkopf, T. A.; Look, G. C.; Overman, L. E. J. Am. Chem. Soc. 1990, 112, 4399-4403.

(8) Saito, S.; Hasegawa, T.; Inaba, M.; Nishida, R.; Fujii, T.; Nomizu, S.; Moriwake, T. Chem. Lett. 1984, 1389-1392.

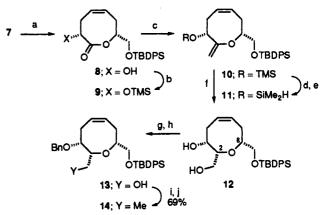
(9) Imamoto, T.; Takiyama, N.; Nakamura, K.; Hatajima, T.; Kamiya, Y. J. Am. Chem. Soc. 1989, 111, 4392-4398.

Scheme I^a



^a (a) BH₃·Me₂S, NaBH₄ (catalytic amount) (95%); (b) CH₃C-(OMe)=CH₂, PPTS (90%); (c) DIBALH, THF, -78 °C; (d) CH2=CHMgBr, CeCl3, -78 °C (73% from 4); (e) TsOH, MeOH, room temperature; (f) TBDPSCl, DMF, imidazole; (g) PhSeCH₂C(OEt)₂, Amberlite IR 120 resin (71% from 5); (h) NaIO₄, NaHCO₃, room temperature, MeOH-H₂O; (i) DBU, m-xylene, reflux (73% from 6).

Scheme II^a



^a (a) KHMDS, toluene, -78 °C, (+)-(2R,8aS)-camphorsulfonyloxaziridine, -78 °C, followed by CSA, -40 °C to room temperature (74%); (b) Me₃SiCl, Et₃N (91%); (c) Tebbe reagent, DMAP, $-40 \degree C$ (71%); (d) TBAF, THF, 0 °C; (e) (HMe₂Si)₂NH, NH₄Cl (catalytic amount), 60 °C, (78% from 10); (f) Pt(DVS)₂ (0.1 M in toluene, 2 mol %) THF, reflux, 16 h followed by EDTA·2Na·2H₂O-hexane and then KOH-H₂O₂ (65%); (g) PhCH(OMe)₂, PPTS; (h) DIBALH, CH₂Cl₂, -78 °C (58% from 12); (i) TsCl, DMAP, CH_2Cl_2 ; (j) Me_2CuLi , $C_6H_6/Et_2O(1:1)$, -78 °C (69% from 13).

formation with phenylselenoacetaldehyde diethyl acetal gave the dioxan 6 as a mixture of diastereoisomers. Oxidation with sodium metaperiodate gave the selenoxide, which was then heated to reflux in *m*-xylene (0.01 M) in the presence of DBU to afford the lactone 7 in 73% yield.

Formation of the enolate derived from 7 with potassium hexamethyldisilazide (KHMDS), followed by addition of (2R,8aS)-camphorsulfonyloxaziridine¹¹ (-78 °C) and quenching with camphorsulfonic acid (CSA, -40 °C to room temperature) gave the hydroxylactone 8 as a single diastereoisomer (Scheme II).¹² Our strategy for introduction of the ethyl side chain called for Tebbe methylenation¹³ of the lactone carbonyl group and

© 1993 American Chemical Society

⁽¹⁾ Erickson, K. L. In Marine Natural Products, Scheuer, P. J.; Ed.; Academic Press: New York, **1983**; Vol. 5, Chapter 4, pp 131–257. Faulkner, D. J. Nat. Prod. Rep. **1991**, 8, 97–147 and references cited therein.

⁽²⁾ Irie, T.; Suzuki, M.; Masamune, T. Tetrahedron 1968, 24, 4193-4205. Cameron, A. F.; Cheung, K. K.; Ferguson, G.; Robertson, J. M. J. Chem. Soc. B 1969, 559-564.

^{(7) (}a) Carling, R. W.; Holmes, A. B. J. Chem. Soc., Chem. Commun. 1986, 565-567; (b) Carling, R. W.; Holmes, A. B. Tetrahedron Lett. 1986, 27, 6133-6136. (c) Nicolaou, K. C.; McGarry, D. G.; Somers, P. K.; Veale, C. A.; Furst, G. T. J. Am. Chem. Soc. 1987, 109, 2504-2506. (d) Clark, J. S.; Holmes, A. B. Tetrahedron Lett. 1988, 29, 4333-4336. (e) Nicolaou, K. C., McGarry, D. G.; Somers, P. K.; Kim, B. H.; Ogilvie, W. W.; Yiannikouros, G.; Prasad, C. V. C.; Veale, C. A.; Hark, R. R. J. Am. Chem. Soc. 1990, 112, 6263-6276. (f) Tsushima, K.; Murai, A. Chem. Lett. 1990, 761-764. (g) Carling, R. W.; Clark, J. S.; Holmes, A. B. J. Chem. Soc., Perkin Trans. I 1992, 83-94.

^{(10) (}a) Carling, R. W.; Holmes, A. B. J. Chem. Soc., Chem. Commun. 1986, 325-326. (b) Curtis, N. R.; Holmes, A. B.; Looney, M. G. Tetrahedron 1991, 47, 7171-7178. (c) For the synthesis of a 10-membered lactone by Claisen rearrangement of a vinyl ketene acetal formed by in situ selenoxide

^{Claisen rearrangement of a vinyl ketene acetal formed by} *in situ* selenoxide elimination, see: Petrzilka, M. *Helv. Chim. Acta* 1978, 61, 3075–3078. Baudat, R.; Petrzilka, M. *Helv. Chim. Acta* 1979, 62, 1406–1410.
(11) Davis, F. A.; Towson, J. C.; Weismiller, M. C.; Lal, S.; Carroll, P. J. J. Am. Chem. Soc. 1988, 110, 8477–8482. Davis, F. A.; Sheppard, A. C. Tetrahedron. 1989, 45, 5703–5742. Bach, R. D.; Andres, J. L.; Davis, F. A. J. Org. Chem. 1992, 57, 613–618.
(12) Ovidation with (cas) 2 (chem. dufferent) 2 chem.

⁽¹²⁾ Oxidation with (rac)-2-(phenylsulfonyl)-3-phenyloxaziridine yielded a 1:1 mixture of diastereoisomers, indicating that the lactone enolate provided insufficient conformational bias.

hydroxyl-directed intramolecular hydrosilation¹⁴ of the enolether. Protection of 8, methylenation, and silvl group interchange afforded the enol ether 10 which was purified by flash chromatography on basic alumina. The key hydrosilation reaction was carried out by use of bis(1,3-divinyl-1,1,3,3-tetramethyldisiloxane)platinum(0) $[Pt(DVS)_2]^{15}$ (2 mol %) in toluene to afford the required diol 12 and its 2β -hydroxymethyl epimer in a 3.5:1 ratio. The corresponding benzylidene acetal¹⁶ was reductively cleaved with DIBALH¹⁷ to give the differentially protected triol 13, which was converted into the ethyl-substituted derivative 14 by coupling of the tosylate with lithium dimethyl cuprate.

Deprotection of the silvl ether 14 and Swern oxidation of the resulting primary alcohol yielded the aldehyde 15 in preparation for addition of the pentenynyl side chain (Scheme III). Addition of (E)-LiCu(CH₂CH=CHC=CSiMe₃)₂¹⁸ to the aldehyde 15 gave a 55:45 separable mixture of diastereoisomeric alcohols, the major isomer affording the acetate 16. The minor diastereoisomer could be recycled to the required isomer by an oxidation-reduction sequence.¹⁹ Debenzylation with boron trichloride-dimethyl sulfide complex²⁰ in dichloromethane at room temperature unmasked the secondary alcohol 17, which was cleanly inverted to the bromo derivative 18 with DIPHOS-Br₂ in remarkably high yield.²¹ Desilylation then yielded (+)-laurencin (1), mp

(13) Pine, S. H.; Zahler, R.; Evans, D. A.; Grubbs, R. H. J. Am. Chem. Soc. 1980, 102, 3270-3271. Curtis, N. R.; Holmes, A. B.; Looney, M. G. Tetrahedron Lett. 1992, 33, 671-674.

(14) Curtis, N. R.; Holmes, A. B. Tetrahedron Lett. 1992, 33, 675-678. (15) Tamao, K; Nakagawa, Y; Arai, H.; Higuchi, H.; Ito, Y. J. Am. Chem. Soc. 1988, 110, 3712-3714.

(16) The ¹H NMR spectrum of the benzylidene acetal derived from 12 showed a large apparent NOE between the methine protons H-2 (δ 3.14) and H-8 (δ 4.76) and a coupling constant (J = 4 Hz) between H-2 and H-3 (δ 4.76) consistent with a cis relationship between all substituents; the corresponding acetal of the the minor hydrosilation product showed no NOE between H-2 and H-8 and a characteristic trans diaxial coupling (J = 11 Hz) between H-2 and H-3. The ultimate assignment follows from the identity of synthetic 1 with the natural product.

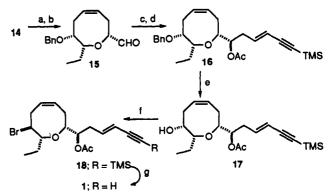
(17) Takano, S.; Akiyama, M.; Sato, S.; Ogasawara, K. Chem. Lett. 1983, 1593-1596

(18) This reagent was prepared from (E)-pent-2-en-4-ynol in four steps:
(a) "BuLi, THF, -78 °C;
(b) Me₃SiCl, -78 °C to room temperature (86%);
(c) PBr₃, CH₂Cl₂, 0 °C (87%);
(d) 'BuLi, CuBr·Me₂S, -78 °C.

(19) The unwanted alcohol could be oxidized (Jones reagent) to the ketone, which was reduced^{7d} with L-Selectride (Aldrich) to the required alcohol (>95:5 as judged by ¹H NMR).⁴

(20) Congreve, M. S.; Davison, E. C.; Fuhry, M. A. M.; Holmes, A. B.; Payne, A. N.; Robinson, R. A.; Ward, S. E. Synlett 1993, 663-664.

Scheme III^a



^a (a) TBAF, THF, 0 °C; (b) Swern oxidation (62% from 14); (c) (E)-LiCu(CH₂CH=CHC=CTMS)₂; (d) Ac₂O, pyridine, DMAP, CH₂-Cl₂, 20 °C, (40% from 15); (e) BCl₃·DMS, CH₂Cl₂, room temperature (76%); (f) Ph2PCH2CH2PPh2, Br2 (70%); (g) TBAF-HF, pH 4, -15 to -10 °C, 15 min (93%).

69-70 °C, $[\alpha]^{25}$ +69.0 (c 1.00, CHCl₃), which was identical in all spectroscopic data (IR, ¹H NMR, ¹³C NMR, MS) to those of the natural and synthetic material.^{22,23}

Acknowledgment. We thank the Science and Engineering Research Council (U.K.) for supporting this work, BP Chemicals, Sunbury (Drs. N. Stewart and P. K. Hodgson) for the award of a BP Studentship (to R.A.R.), and Pfizer Central Research (Sandwich) for financial support. We thank Professor Akio Murai for supplying spectral data of natural and synthetic (+)-1, Dr. Keith James for drawing our attention to ref 21, and the SERC Mass Spectrometry Service for mass spectral data.

Supplementary Material Available: Details of the experimental procedure for the preparation 7, 8, 12, and 16 and spectroscopic data for compounds 1, 7, 8, 12, 14, 16, and 17 (6 pages). Ordering information is given on any current masthead page.

⁽²¹⁾ Schmidt, S. P.; Brooks, D. W. Tetrahedron Lett. 1987, 28, 767-768. (22) All new compounds exhibited satisfactory spectral and analytical and/ or exact mass data. Yields refer to chromatographically and spectroscopically homogeneous materials.

⁽²³⁾ The standard abbreviations employed here can be found in J. Org. Chem. 1993, 58, 11A.